

# Registration process

Step-by-step presentation

## Legal Agreements



First, you need to read agreements carefully

Agree with the required fields and tap on the 'Registration' button



Don't ignore these texts. They are handy



#### **Legal Agreements**

#### Pre-contractual information

This document contains basic pre-contractual information (Precontractual information) on the services provided by us and how to conclude an agreement between you and us governing the possession and use of the prepaid Mastercard cards issued by us, and the Account opened by us.

Hereinafter «we», «us» or «our» means Papaya Ltd., registered with the Registrar of Companies in Malta, with registered office: 31 Sliema Road, Gzira GZR 1637, Malta, and registration no. C 55146. VAT No.: MT 2075 1731; Papaya's head office is located at 31 Sliema Road, Gzira GZR 1637; electronic mail address info@papaya.eu. Papaya Ltd is Electronic Money Institution (EMI), headquartered in Malta and regulated by the Malta Financial Services Authority (MFSA).

#### Agreement

Your agreement with us (Agreement) consists of Pre-contractual information, General terms and conditions, Secure usage of the card and the APP, Price list and Data protection policy.

The object of this Agreement is the opening and management of the Account, the possession and use of the Card and other Services.

information about the costs, terms and conditions. See Secure usage of the card and the APP for more information about secure using of your BCC and the remote access tool.



By checking this box, I confirm I have read and agree to the Pre-contractual information , General terms and conditions, Data protection policy, Secure usage of the card and Price list.



#### and

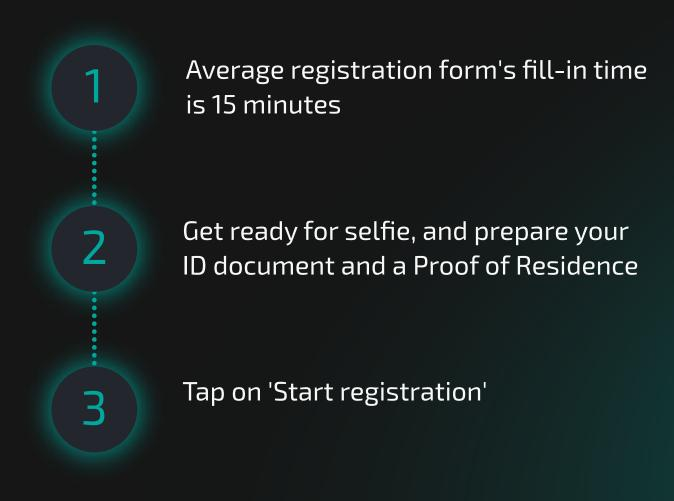


By checking this box, I confirm I agree to conclude the contract in English language and I agree, that all communications between us and you shall be in the English language.

#### Consent to processing personal data

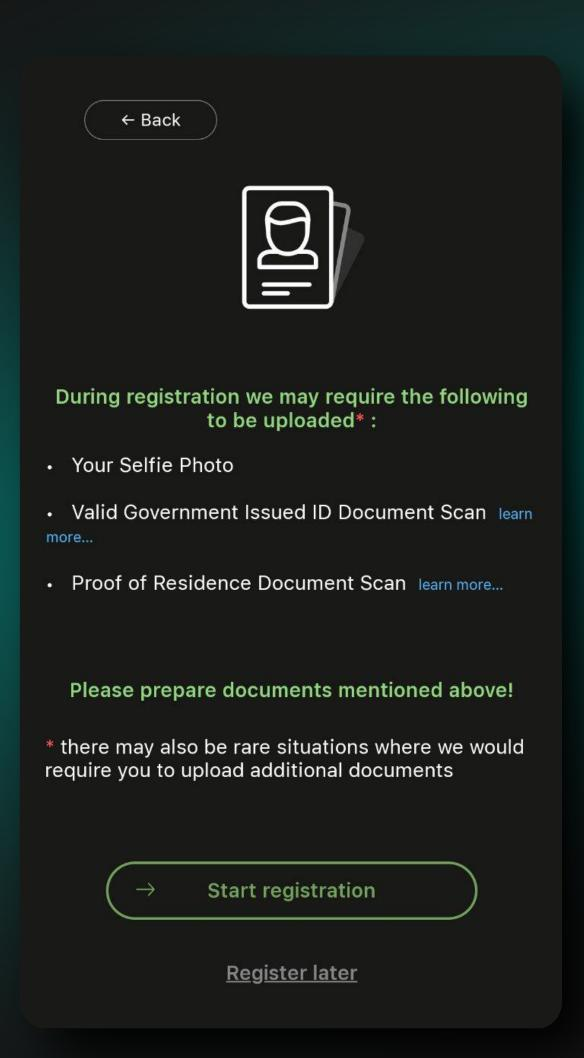
By checking this box, I agree that the company Papaya Ltd., registered with the Registrar of Companies in Malta, with registered office: 31 Sliema Road, Gzira GZR 1637, Malta, and registration no. C 55146. VAT No.: MT 2075 1731 will collect, use and process my personal data, which I have provided to Papaya Ltd. for the purposes described in Data protection policy

# Start registration





Prepare necessary documents in advance so you will not waste time looking for them during the registration



## Personal information

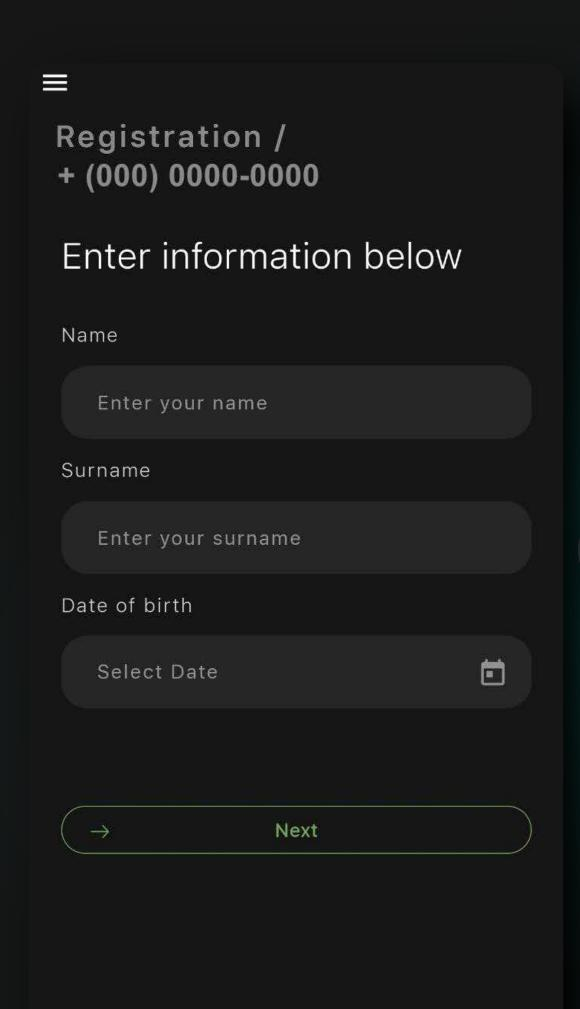
1 2

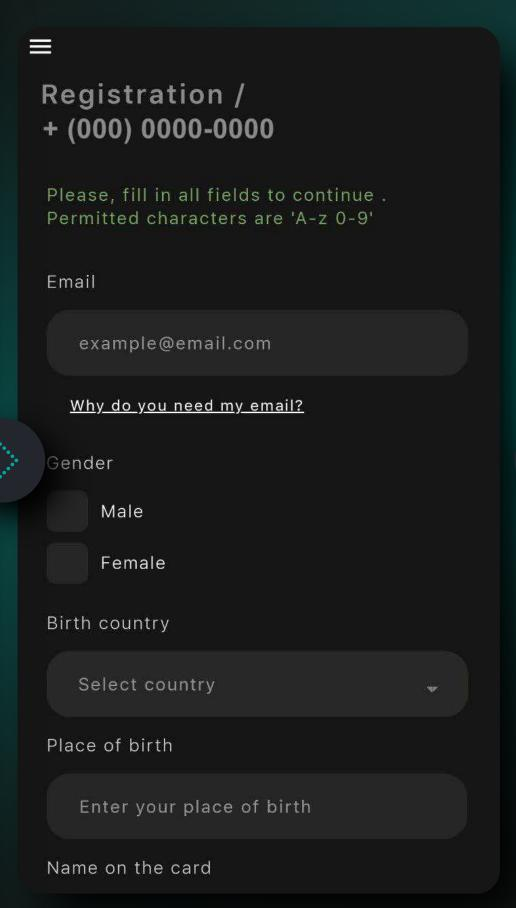
Fill in your personal details, such as your full name, date and place of birth, gender, etc.

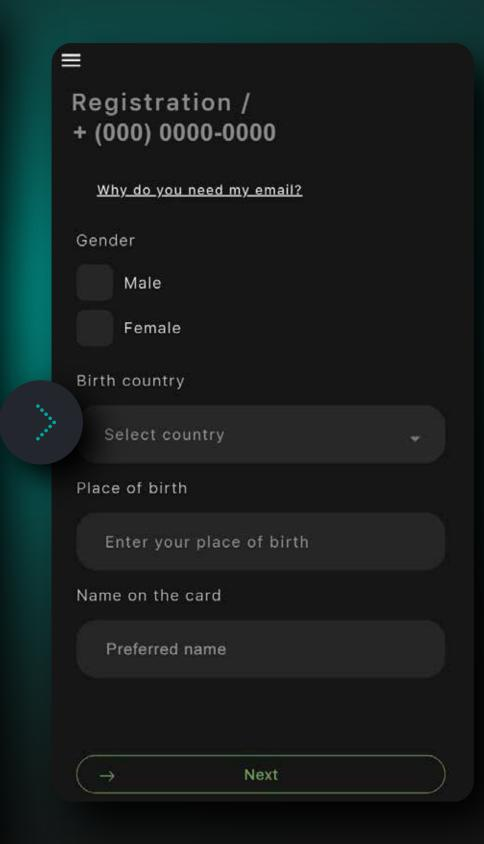
Fill in your e-mail address for security reasons and state the name, that should be written on your card



Don't mistake the country of birth for the country of the government document. In this section, it is important to indicate the country of birth







## Address of Residence

1

Fill in your address-related information

2

The address specified during registration must match the address in a document that you will use later to confirm it. Suitable documents that will fit for it: Bank statement (3 months or less old); Utility bills for an apartment, electricity, gas, water supply, fixed Internet, cable TV; landline telephone (3 months or less old); Declared address (registration), if it is indicated in your country; A letter from a state institution, for example, from the land service with the calculation of the land tax for the current year; Identity card of the resident; Permanent or temporary residence permits; Lease agreement (for European Union countries only); Identification document or passport (for European Union countries only); Mobile phone bills are not accepted



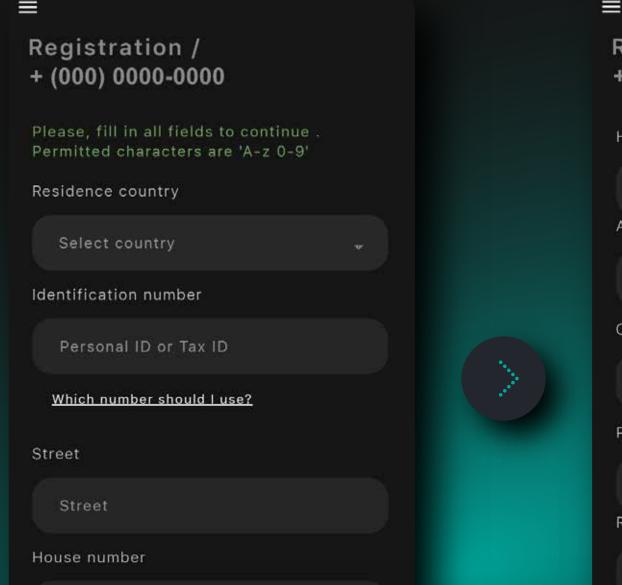
If you pick a country outside of the EEA you will see a notification that 'Payment card can not be issued for your region. Upon successful registration, only IBAN account will be available'

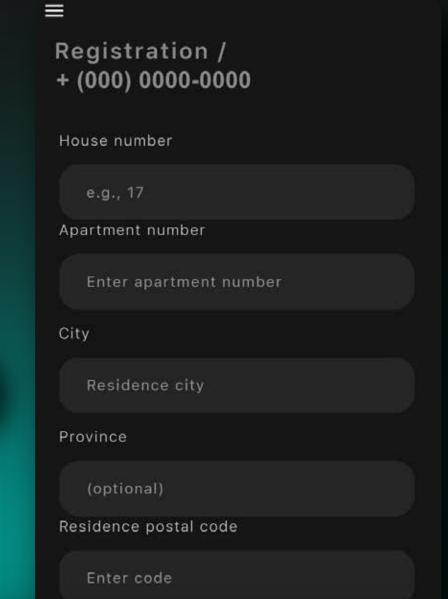


If your citizenship doesn't match your residence address, then in the future we will additionally request proof from you: a residence permit, a D-type visa or a refugee document (After opening an account, Blackcatcard support will contact you via SMS, chat, and email. They will ask you to provide these documents to confirm your residency status. You will need to send a copy of a document in the reply message.)



After confirming the residence proof address, we will be able to deliver your payment card to anywhere in the world. You are not tied to a residence address





#### **ID** Advice

- 1. Personal ID. In most countries, this number is indicated on the ID card or passport. If you resident of EU country, this field is located in the passport or ID card. If you are a resident of a country than your country of citizenship, required number can be indicated in your Residence Permit/Refugee Certificate or other official document confirming your residence status.
- 2. Tax ID/TIN. If you don't know your tax number, you should contact the tax authority of the country where you live or you can also find this number on your pay slips or request it from your employer
- 3. If the letters contains alphabetic characters other then Latin, then replace them with similar Latin characters
- 4. If the letter contain special national symbols or diacritical signs, then use them without special characters
- 5. Be patient, country of your residence not the same with country of the government document (Passport, ID card)

# Citizenship

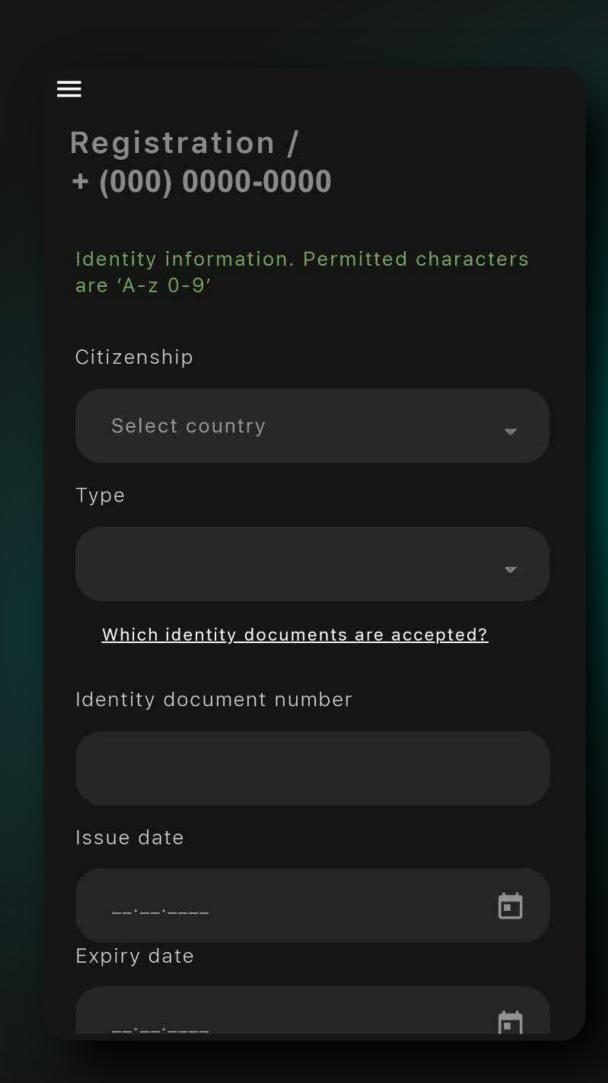
1

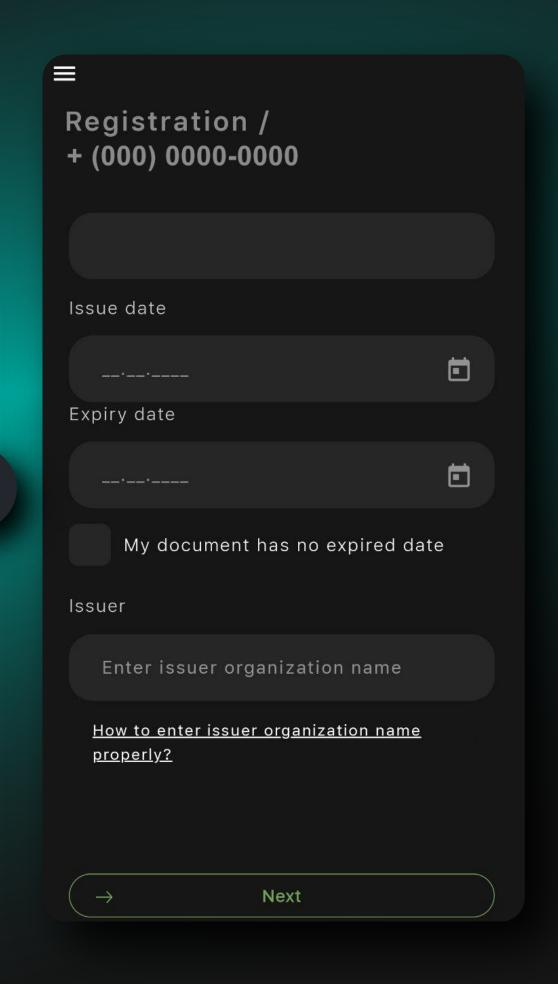
Fill in your passport/ID card details

Don't forget to fill the 'Expiry date' correctly. If your document doesn't have 'Expiry date', then tick the checkbox 'My document has no expire date'

i Advice

- 1. Read information about accepted documents below field 'Type'
- 2. If the document contains alphabetic characters other then Latin, then replace them with similar Latin characters



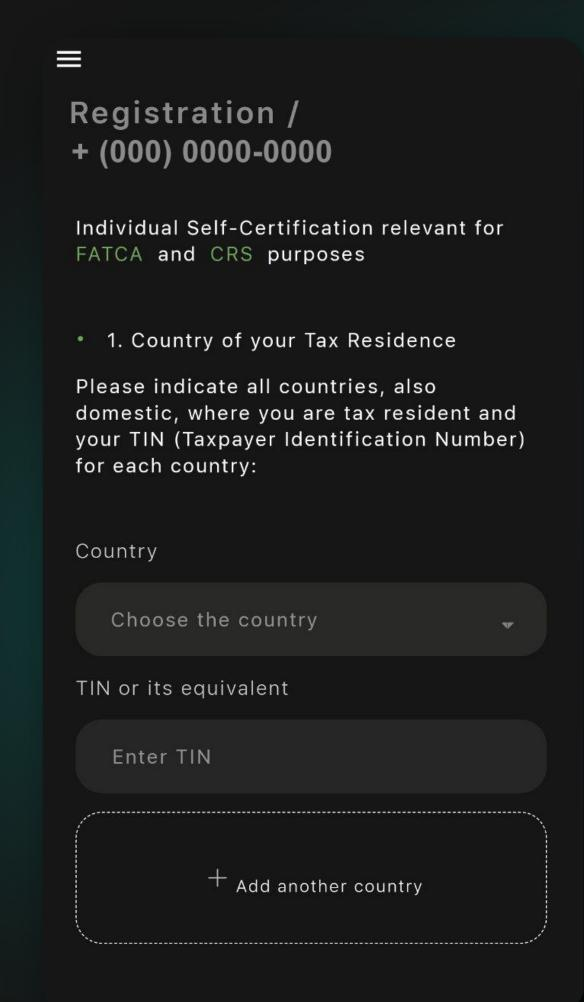


# Country of tax residence



Provide us with the FATCHA related information (if available) and agree to the correctness of provided data

Please complete all required checkboxes and note that US tax residents may be requested to provide additional tax documents at Blackcatcard team's request





# Political exposed information and self-identification

Fill checkboxes, that you are not a PEP (politically exposed person), and you don't them in your family

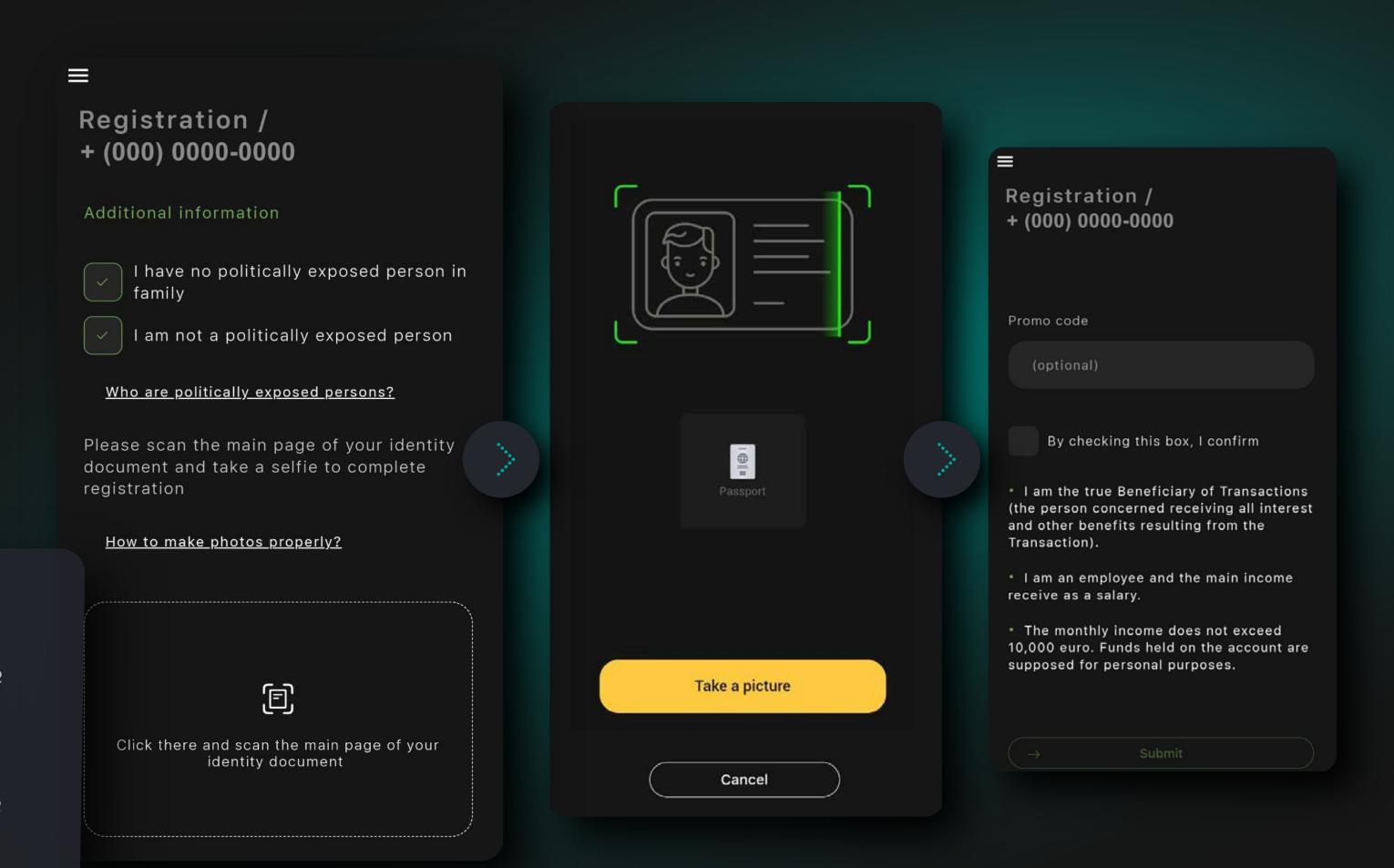
Start self-identification procedure with selfie and your ID documents. You will need a good camera for it

Fill the promo code (if you have one), tick the checkbox and complete registration

### Advice

3

- 1. Take the selfie with uniform diffused light falling on you from the front. Remove bright sources of light from the face
- 2. The camera should be approximately at your eye level
- 3. Please check the accuracy of the fields you have filled during the previous registration step. Data from the scanned ID documents must match the data you entered in your registration form
- 4. When scanning an ID, all fields in the frame must be visible



## Under review

# Congratulations!



You successfully complete registration and now you need to wait all KYC and AML procedures for opening account for you



Don't miss e-mail letter and SMS about status of your account



Your request is under review.....

Ok

If Processing your request takes more than 20 days to process, contact support

## Address Confirmation

You need to provide address confirmation documents

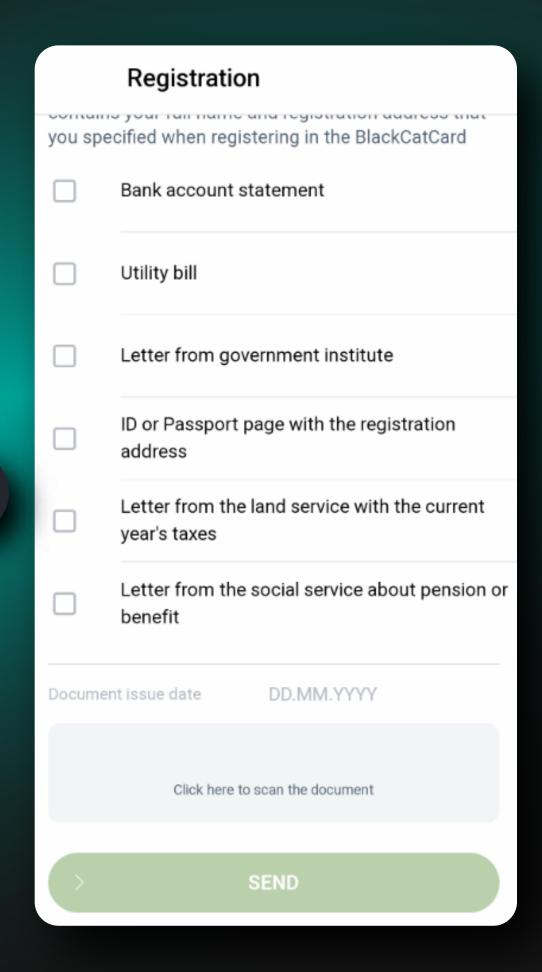
Choose type of the document for uploading by ticking a relative box

Click 'Send' and wait for an sms and email that will inform you about your account opening status. It typically takes 1 - 24 hours

## Advice

Don't forget to indicate the issue date. Document must be 3 month or less old (for bank statements, utility bills and landline telephone)

### Registration To approve your registration we need the following additional information Address confirmation document Which documents are accepted? Select one of the documents: You must provide a scan of the document that contains your full name and registration address that you specified when registering in the BlackCatCard Bank account statement Utility bill Letter from government institute ID or Passport page with the registration address Letter from the land service with the current year's taxes Letter from the social service about pension or benefit





Thank you for the attention